MHJ series solar panels

autarco

Autarco's MHJ series solar panels use halfcut monocrystalline PERC cells with advanced multi-wire technology to deliver higher efficiency without compromising on reliability at a rated voltage of 1500V DC. The ability to withstand mechanical loads of up to 5400 Pa, combined with superior resistance to sand, salt and ammonia delivers long lasting performance in even the harshest environments.



Insured linear 25-year power output guarantee up to 84.8% 12-year product warranty for materials and processing



Multiwire technology for superior reliability and performance



Halfcut PERC technology for reduced resistance loss and improved shade tolerance



PID resistant



Aesthetic cell colour consistency and hail resistant durability (45mm @ 30 m/s)



- IEC 61215, IEC 61730, C US, CNAS, IEC/TS 62941
- ISO 9001, ISO 14001, OHSAS 18001, CE




















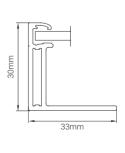
CELLS AND CONSTRUCTION

	108 cells (182 x 91 mm) in a 2 x 6 x 9 matrix connected in series		
	IP rating: Cable length: Connector:		
Diodes	3 by-pass diodes		
	Front: Backsheet: Encapsulant:	3.2mm glass (coated) PET/F-coating (black) EVA	
Frame	Anodized aluminum		
Weight	21.6 kg		
Dimensions	1722 x 1134 x 35mm		

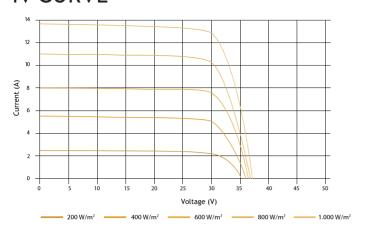
Solar panel



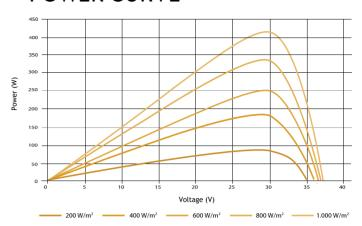
Frame cross section



IV CURVE



POWER CURVE



ELECTRICAL CHARACTERISTICS

Power output (Wp) * (Pmax) 400 405 410 415 Power output tolerance (W) (ΔPmax) 0/+3W 0/+3W 0/+3W 0/+3W
Open circuit voltage (V) at STC (Voc) 37.00 37.20 37.40 37.60
Short circuit current (A) at STC (lsc) 13.65 13.76 13.88 13.99
Max. power voltage (V) at STC (Vmax) 31.09 31.26 31.43 31.60
Max. power current (A) at STC (Imax) 12.86 12.96 13.05 13.13
Open circuit voltage (V) at NOCT (Voc) 34.97 35.15 35.34 35.53
Short circuit current (A) at NOCT (Isc) 11.07 11.17 11.26 11.35
Max. power voltage (V) at NOCT (Vmax) 28.98 29.13 29.29 29.45
Max. power current (A) at NOCT (Imax) 10.32 10.39 10.46 10.53
Module efficiency (%) (η) 20.50 20.70 21.00 21.30
Maximum system voltage (V) 1500 1500 1500 1500
Maximum series fuse rating (A) 25 25 25

^{*} Electrical values at Standard Test Conditions (STC): irradiation 1000W/m², air density AM1.5 and cell temperature 25°C

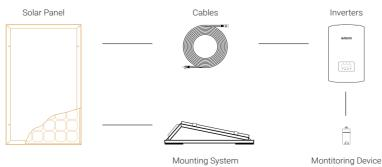
TEMPERATURE CHARACTERISTICS

Isc (a)	+0.05% / °C
Voc (β)	-0.28% / °C
Pmax (y)	-0.35% / °C
Nominal operating cell temperature	41°C (+/- 2°C)

OTHER CHARACTERISTICS

Operating temperature	-40°C to 85°C
Max. load	5400 (front) / 2400 Pa (back)
Passed hail test	45mm hail @ 30.7m/s
Fire performance	Class C (IEC) or Type 2 (UL)
Weight of packaging	821 kg
Standard packaging	40 pcs / pallet
Quantity per 40'HQ container	936 pcs

The specifications contained in this datasheet may deviate slightly from our actual products due to on-going product improvement and are subject to change at any time without prior notice.



^{*} Electrical values at Nominal Operating Cell Temperature (NOCT): 800W/m², air density AM1.5 and cell temperature 20°C, wind speed 1m/s